Robot-Mounted Ultra-Light Electromagnetic Array for Unmanned Unexploded Ordnance Detection and Classification

Max Orman-Kollmar¹, Randall Reynolds², Ben Barrowes², Fridon Shubitidze¹

¹Thayer School of Engineering, Dartmouth College, Hanover NH USA ²Cold Regions Research and Engineering Lab, Hanover NH USA

Outline

- Motivation
- Sensor Descriptions
- Classification Process
- Data
- Conclusions and Next Steps

Focus

- Detection and discrimination of subsurface targets
- Using electromagnetic induction to identify targets
- Linking sensors to autonomous solutions

Work to Date

- Electromagnetic Sensing Group (EMSG) built MPV-I and MPV-II
- MPV systems are heavy and bulky





Solution

Ultralightweight Electromagnetic Array (ULEMA)



ULEMA-Handheld

 Addressing weight and maneuverability issues





ULEMA-Air

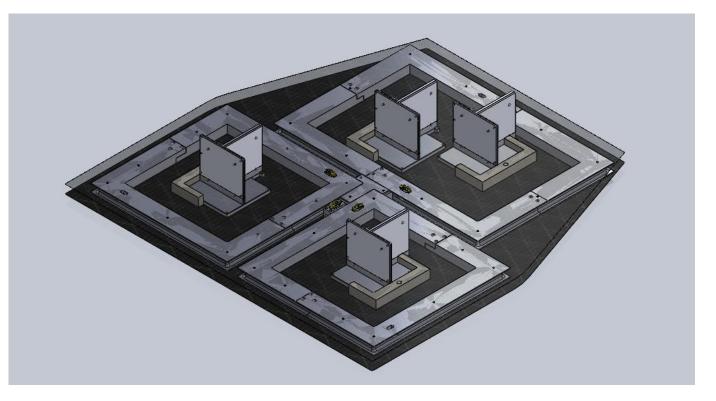
 Natural progression was to update ULEMA-Handheld to adapt for drone-borne capabilities






ULEMA-Robotic


• Current path is mounting a ULEMA system to a robot





ULEMA-R Transmitters


- Four rectangular transmitter coils
- Inductance of ~530 uH





ULEMA-R Receivers

- Triaxial receiver configuration
- IP69 connector for receiver wires



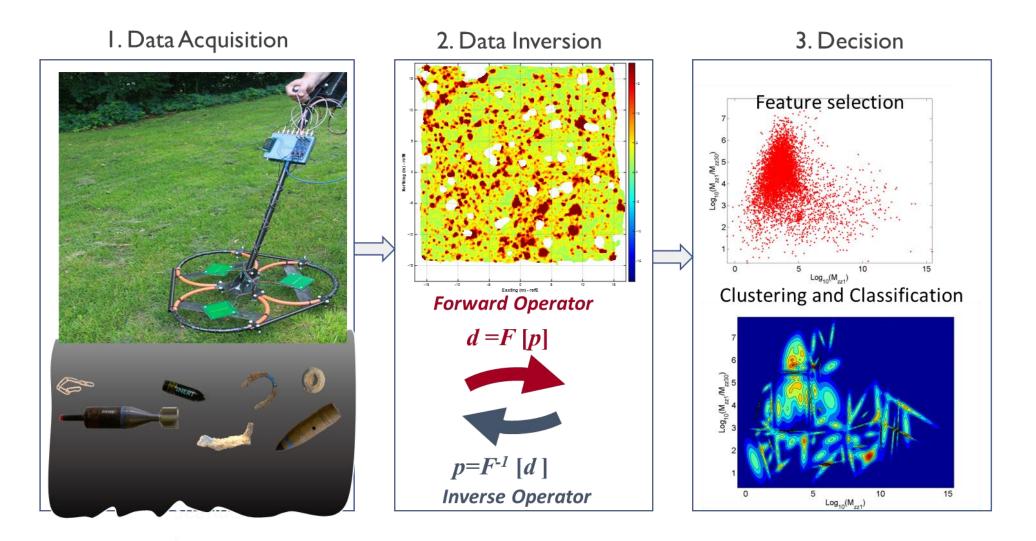


ULEMA-R Electronics Box

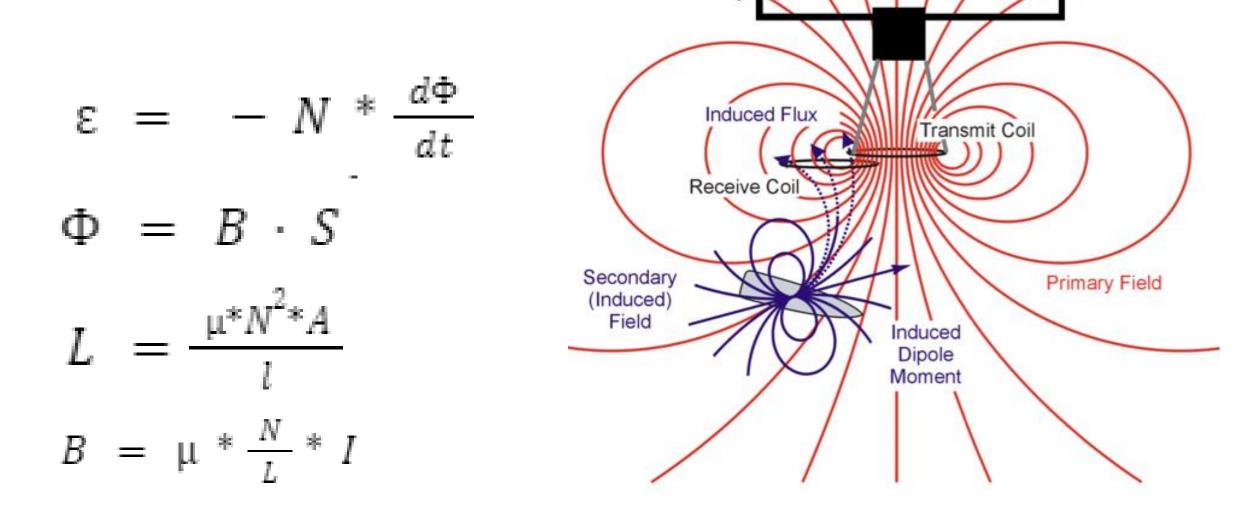
- Transmitter board providing 10A pulses of 8.33 msec
- NUC computer running Matlab
- Self-contained plugs
- Picoscope running at +/-1V detection range



Three Step Classification Process




Background



JARTMOUTH ENGINEERING

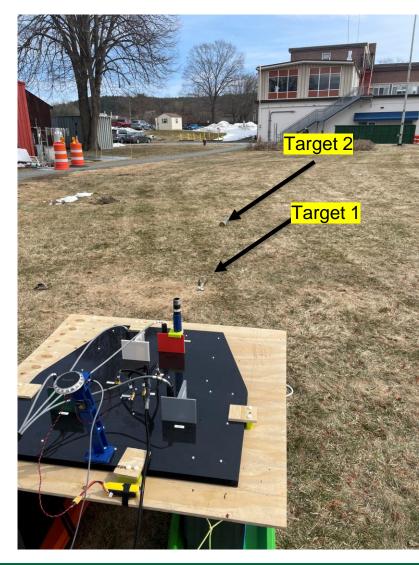
Dynamic Testing

- System raised on sleds
- Pulled across a set path, over targets



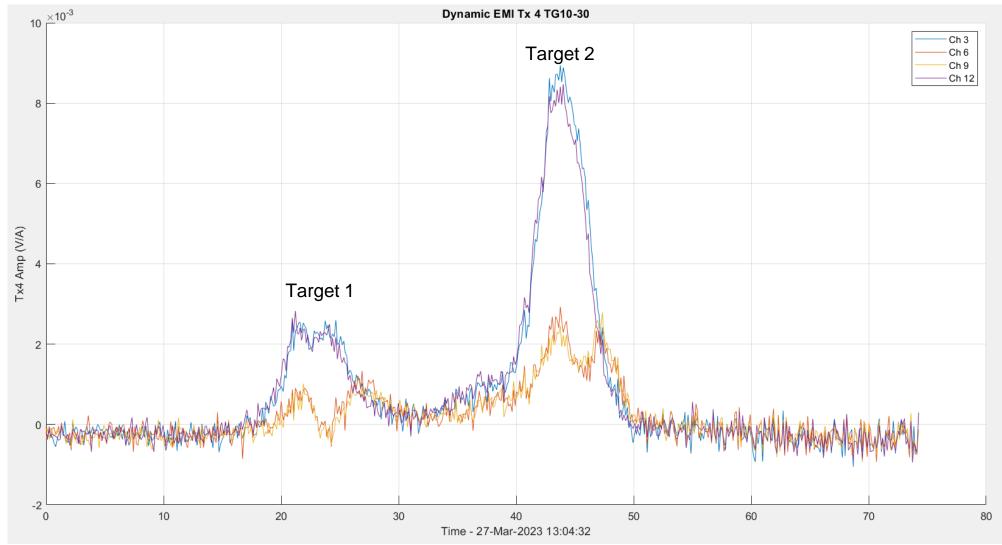
Sensor Results- Two target, Dynamic

- An 81mm projectile and a 105 mm projectile placed 2.6 m apart
- ULEMA-R pulled over the targets, a height of 56 cm above both



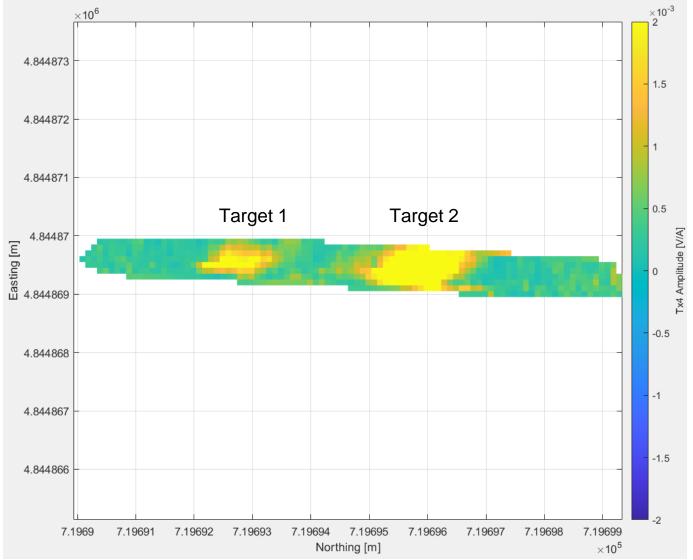


Sensor Results- Two target, Dynamic



DARTMOUTH ENGINEERING


Sensor Results- Two target, Dynamic



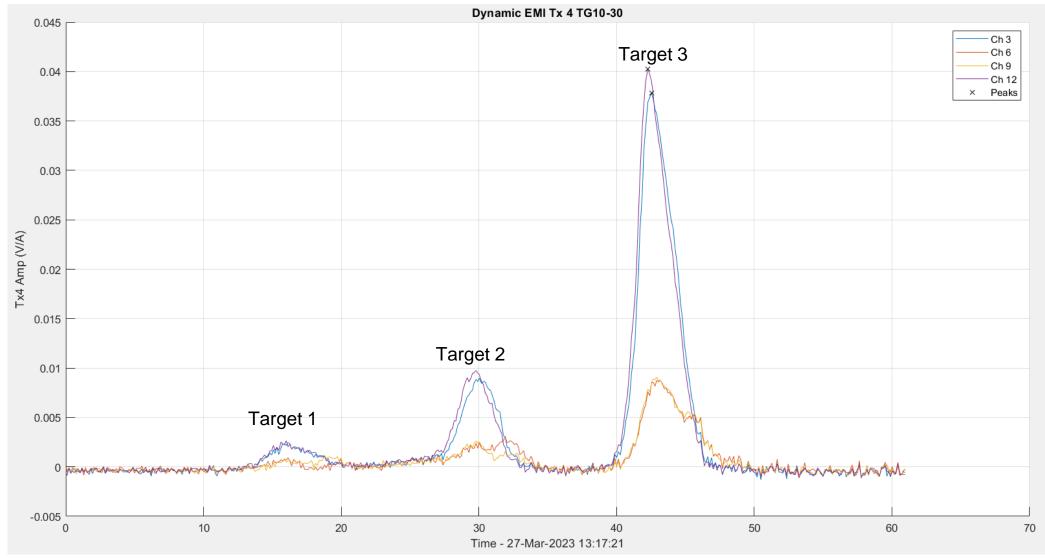


Sensor Results- Three target, Dynamic

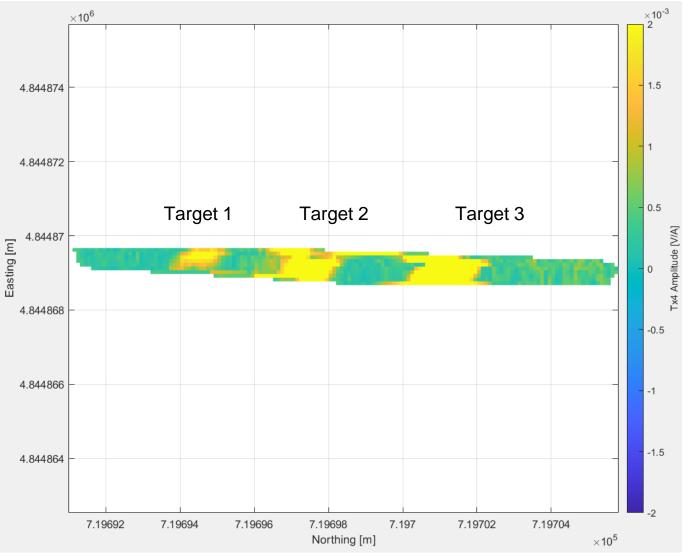
- An 81mm projectile and a 105 mm projectile placed 2.6 m apart
- A 155 mm projectile placed 3 m behind the 105 mm
- ULEMA-R pulled over the targets, a height of 56 cm above both



Sensor Results- Three target, Dynamic

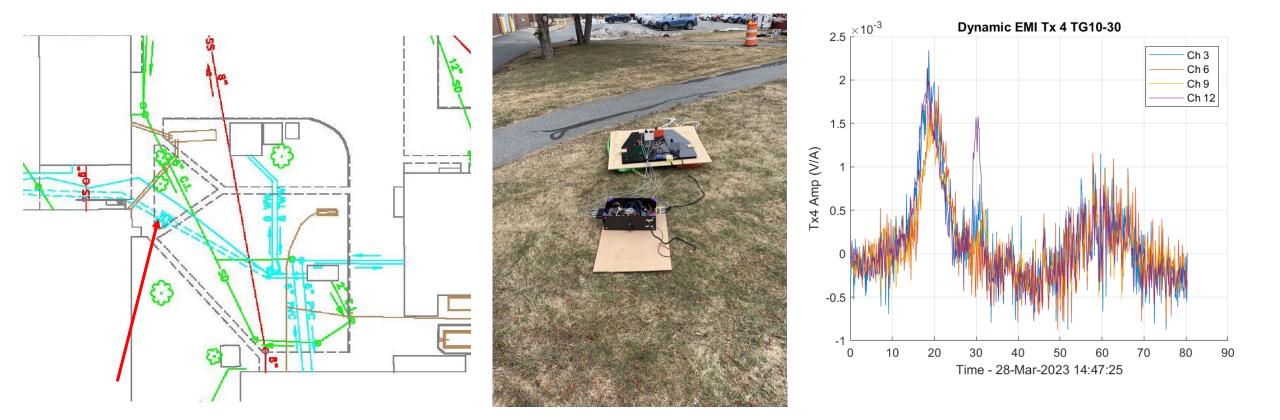


Sensor Results- Three target, Dynamic



Additional Uses

• Can be used in utilities detection



Conclusions and Next Steps

- ULEMA-R is built and tested
- ULEMA-R can operate in both cued and dynamic modes
- Inversion algorithm has been developed and verified with cued and fully dynamic modes
- Data collection speed is 0.5 m/s
- Developing machine learning algorithms to aid in classification



maximilian.a.orman-kollmar.th@dartmouth.edu

